LOW-MAINTENANCE PERENNIAL COMBINATIONS

Simplifying Your Gardening Routine

Garden & Leisure

Table Of Contents

Chapter 1: Introduction to Perennial Combinations	2
Chapter 2: Shade-Loving Perennial Combinations	7
Chapter 3: Drought-Tolerant Perennial Combinations	14
Chapter 4: Butterfly-Attracting Perennial Combinations	19
Chapter 5: Deer-Resistant Perennial Combinations	26
Chapter 6: Fragrant Perennial Combinations	31
Chapter 7: Low-Maintenance Perennial Combinations	38
Chapter 8: Cottage Garden Perennial Combinations	44
Chapter 9: Rock Garden Perennial Combinations	51
Chapter 10: Pollinator-Friendly Perennial Combinations	57
Chapter 11: Fall-Blooming Perennial Combinations	64
Chapter 12: Conclusion and Final Thoughts	70

01

Chapter 1: Introduction to Perennial Combinations

¢D 0

What are Perennial Combinations?

Perennial combinations are a popular choice among garden lovers looking to simplify their gardening routine. These combinations consist of perennial plants that work well together in terms of aesthetics, growing conditions, and maintenance requirements. By selecting the right mix of perennials, gardeners can create beautiful and cohesive plantings that will thrive year after year with minimal effort.

Shade-loving perennial combinations are perfect for gardeners with limited sunlight in their yards. These combinations typically include plants that thrive in shady conditions, such as hostas, ferns, and astilbes. By choosing shade-loving perennials that complement each other in terms of color, texture, and height, gardeners can create a lush and visually appealing garden in even the darkest corners of their yard.

Drought-tolerant perennial combinations are ideal for gardeners living in dry climates or those looking to conserve water in their gardens. These combinations include plants that can withstand periods of drought without wilting or dying. Succulents, lavender, and ornamental grasses are popular choices for drought-tolerant perennial combinations, as they require minimal watering and maintenance to thrive.

Butterfly-attracting perennial combinations are designed to attract and support pollinators like butterflies in the garden. These combinations typically include nectar-rich flowers in a variety of colors and shapes to appeal to a wide range of butterfly species. Flowers like coneflowers, milkweed, and butterfly bush are common choices for butterflyattracting perennial combinations, as they provide food and habitat for these beautiful insects. Deer-resistant perennial combinations are a must-have for gardeners living in areas with high deer populations. These combinations include plants that are less appealing to deer, such as ornamental grasses, salvias, and yarrows. By selecting deer-resistant perennials, gardeners can enjoy a beautiful garden without the fear of it being decimated by hungry deer.

Benefits of Planting Perennial Combinations

Perennial combinations offer a multitude of benefits for garden lovers looking to simplify their gardening routine. One of the key advantages of planting perennial combinations is their low-maintenance nature. Once established, perennials require less maintenance than annual plants, saving gardeners time and effort in the long run. This makes them ideal for busy individuals or those looking to create a more sustainable garden. For shade-loving gardens, planting perennial combinations can be a gamechanger. Many shade-loving perennials thrive in low-light conditions, making them perfect for areas of the garden that receive minimal sunlight. By choosing the right combination of shade-loving perennials, gardeners can create a lush and vibrant garden in even the shadiest of spots.

In regions prone to drought, planting drought-tolerant perennial combinations is a smart choice. These hardy plants are able to withstand dry conditions and require minimal watering, making them a great option for water-wise gardening. By selecting drought-tolerant perennials, gardeners can create a beautiful and sustainable garden that thrives even in the toughest of conditions.

Butterfly-attracting perennial combinations are not only beautiful to look at, but they also play a crucial role in supporting pollinators. By choosing a variety of nectar-rich perennials, gardeners can create a haven for butterflies and other beneficial insects. This not only adds to the beauty of the garden but also helps to promote a healthy ecosystem. For gardeners dealing with pesky deer, planting deer-resistant perennial combinations can help protect their garden from unwanted visitors. By selecting perennials that deer tend to avoid, gardeners can enjoy a beautiful garden without the fear of it being eaten by wildlife. Deer-resistant perennials come in a variety of colors and textures, making it easy to create a stunning and deer-proof garden.

Factors to Consider When Planning Perennial Combinations



When planning perennial combinations for your garden, there are several important factors to consider in order to create a successful and low-maintenance planting scheme. One key factor is the amount of sunlight your garden receives. Different perennials thrive in different light conditions, so it is important to choose plants that are well-suited to the amount of sunlight in your garden. Shade-loving perennial combinations are perfect for areas with limited sunlight, while drought-tolerant perennial combinations are ideal for sunny, dry spots. Another important consideration when planning perennial combinations is the type of wildlife you want to attract to your garden. If you are looking to create a butterfly-friendly garden, choose plants that provide nectar and host plants for butterflies. Deer-resistant perennial combinations are a good choice for gardens located in areas where deer are prevalent.



Fragrant perennial combinations are perfect for adding a sensory element to your garden, while pollinator-friendly perennial combinations will attract bees, butterflies, and other beneficial insects.

In addition to considering light and wildlife preferences, it is important to think about the maintenance requirements of the plants you choose for your perennial combinations. Lowmaintenance perennial combinations are a great option for busy gardeners who want a beautiful garden without the need for constant upkeep. Cottage garden perennial combinations offer a romantic and informal look, while rock garden perennial combinations are perfect for creating a naturalistic and rugged landscape.

Finally, consider the seasonality of your perennial combinations. Fall-blooming perennial combinations can add a burst of color to your garden as summer fades into autumn. By carefully planning your perennial combinations with these factors in mind, you can create a beautiful and harmonious garden that will bring you joy for years to come.

02

Chapter 2: Shade-Loving Perennial Combinations



Best Perennial Plants for Shady Areas

For garden lovers who have shady areas in their yards, finding the right perennial plants can be a challenge. However, there are several varieties that thrive in low-light conditions and require minimal maintenance, making them perfect for those looking to simplify their gardening routine. In this subchapter, we will explore some of the best perennial plants for shady areas that will add beauty and color to your garden without requiring a lot of time and effort.

One of the top choices for shady areas is the hosta plant. Hostas come in a variety of sizes, shapes, and colors, making them versatile and easy to incorporate into any garden design. These plants are known for their lush foliage and delicate flowers, which can brighten up even the darkest corners of your yard. Hostas are also relatively low-maintenance, requiring only occasional watering and fertilizing to thrive.

Another great option for shady areas is the fern plant. Ferns are known for their elegant, feathery fronds and can add a touch of elegance to any garden. These plants are wellsuited to low-light conditions and require minimal care to thrive. Ferns also come in a variety of sizes and shapes, making them easy to incorporate into different garden styles.

Astilbe plants are another fantastic choice for shady areas. These plants produce beautiful, feathery plumes of flowers in shades of pink, red, white, and purple, adding a pop of color to your garden. Astilbes are also relatively low-maintenance, requiring only regular watering and occasional fertilizing to keep them looking their best. These plants are also deer-resistant, making them a great option for those dealing with wildlife in their garden.



Low-maintenance Perennial Combinations: Simplifying Your Gardening Routine Page 9

Lungwort plants are another excellent choice for shady areas. These plants are known for their unique spotted leaves and delicate flowers, which add interest and texture to any garden. Lungworts are also drought-tolerant, making them a great option for those looking to conserve water in their garden. These plants are also attractive to pollinators, making them a great choice for those looking to attract butterflies and bees to their garden.

In conclusion, there are many great perennial plants that thrive in shady areas and require minimal maintenance. Hostas, ferns, astilbes, and lungworts are just a few of the options available to garden lovers looking to simplify their gardening routine. By incorporating these plants into your garden design, you can add beauty, color, and interest to your yard without spending a lot of time and effort on maintenance.

Design Tips for Shade Gardens

Shade gardens can be a beautiful addition to any outdoor space, providing a cool and peaceful retreat from the harsh sun. However, designing a shade garden can be a bit tricky, as not all plants thrive in lowlight conditions. Here are some design tips to help you create a stunning shade garden that requires minimal maintenance.

When designing a shade garden, it is important to consider the amount of sunlight that the area receives. Some plants can tolerate partial shade, while others thrive in full shade. Make sure to choose plants that are well-suited to the light conditions of your garden to ensure their success.

One way to add interest to a shade garden is to incorporate a variety of textures and heights. Mix plants with different leaf shapes and sizes, as well as plants that vary in height. This will create a visually appealing garden that is both dynamic and interesting to look at. Another important consideration when designing a shade garden is to choose plants that are low-maintenance. Look for plants that are drought-tolerant, deer-resistant, and require minimal pruning and fertilizing. This will help you create a garden that is easy to care for and will thrive with little intervention.

Incorporating fragrant plants into your shade garden can also enhance the overall experience. Plants such as lavender, jasmine, and sweet woodruff not only add a pleasant scent to your garden but also attract pollinators like bees and butterflies. This can create a vibrant and lively ecosystem in your shade garden.

By following these design tips for shade gardens, you can create a beautiful and lowmaintenance outdoor space that will bring you joy for years to come. Whether you are looking to attract butterflies, create a cottage garden aesthetic, or simply enjoy a peaceful retreat, a well-designed shade garden can be a wonderful addition to your home.

Maintaining Shade-Loving Perennial Combinations

Shade-loving perennial combinations are a popular choice for garden lovers who have limited sunlight in their outdoor spaces. These plants thrive in shady areas and can add a touch of beauty and tranquility to any garden. However, like all perennial combinations, they require some maintenance to ensure they continue to thrive year after year.

One of the key elements in maintaining shade-loving perennial combinations is proper watering. Since these plants are often found in areas with limited sunlight, they may not receive as much natural moisture as their sun-loving counterparts. It is important to water them regularly, especially during hot and dry periods, to keep them healthy and vibrant.

Another important aspect of maintaining shade-loving perennial combinations is pruning and deadheading. Regularly removing dead or damaged foliage will not only improve the overall appearance of the plants but will also promote new growth. Pruning can also help prevent overcrowding, allowing each plant to receive the necessary light and air circulation.

Fertilizing is also essential for the health and vitality of shade-loving perennial combinations. Using a slow-release fertilizer specifically formulated for shade-loving plants can help provide them with the nutrients they need to thrive. It is best to fertilize in the spring and again in the fall to support their growth and blooming cycles.

Finally, keeping an eye out for pests and diseases is crucial in maintaining shade-loving perennial combinations. Regularly inspecting the plants for any signs of infestation or disease can help prevent any potential issues from spreading. Using natural pest control methods, such as introducing beneficial insects or using organic sprays, can help keep these plants healthy without the need for harmful chemicals. By following these maintenance tips, garden lovers can enjoy the beauty of shade-loving perennial combinations with minimal effort.

03

Chapter 3: Drought-Tolerant Perennial Combinations

Recommended Drought-Tolerant Perennials

In the world of gardening, drought-tolerant perennials are a must-have for those looking to create a low-maintenance garden that can thrive even in the harshest of conditions. These resilient plants are able to withstand long periods of dry weather without the need for constant watering, making them ideal for those with busy schedules or limited access to water sources. In this subchapter, we will explore some of the best drought-tolerant perennials that will not only survive but thrive in your garden.

One of the top recommended drought-tolerant perennials is the Lavender plant. Known for its fragrant blooms and ability to thrive in hot, dry conditions, Lavender is a staple in any drought-tolerant garden. Its beautiful purple flowers not only add a pop of color to your garden but also attract pollinators such as bees and butterflies, making it a versatile and beneficial plant to have in your yard.

Another excellent choice for a drought-tolerant perennial is the Sedum plant. With its succulent leaves and low water requirements, Sedum is a hardy plant that can thrive in even the driest of conditions. It comes in a variety of colors and sizes, making it a versatile option for adding texture and interest to your garden. Sedum is also a favorite of butterflies and other pollinators, making it a great choice for those looking to attract wildlife to their garden.

For those looking to add a pop of color to their drought-tolerant garden, the Blanket Flower is an excellent choice. With its vibrant red and yellow blooms, the Blanket Flower is sure to brighten up any garden. This hardy perennial is not only drought-tolerant but also deer-resistant, making it a great choice for those living in areas with high deer populations. The Blanket Flower is also a favorite of butterflies, adding to its appeal for those looking to create a pollinator-friendly garden. If you're looking for a drought-tolerant perennial that will add height and drama to your garden, look no further than the Russian Sage. With its silvery foliage and tall spikes of lavender-blue flowers, Russian Sage is a stunning addition to any garden. This hardy plant is able to thrive in hot, dry conditions and is also deer-resistant, making it a great choice for those looking to create a low-maintenance garden that can withstand the elements.

In conclusion, incorporating droughttolerant perennials into your garden is a great way to simplify your gardening routine and create a beautiful, lowmaintenance landscape. Whether you choose Lavender, Sedum, Blanket Flower, Russian Sage, or any other drought-tolerant perennial, you can rest assured that your garden will thrive even in the toughest of conditions. So why wait? Start planting your droughttolerant perennials today and enjoy a beautiful and resilient garden for years to come.

Watering Strategies for Drought-Tolerant Gardens

When it comes to caring for your droughttolerant garden, proper watering techniques are essential to ensure the health and vitality of your plants. While these types of gardens are designed to withstand dry conditions, they still need some water to thrive. By following these watering strategies, you can help your garden flourish even in the most challenging of weather conditions.

One key strategy for watering droughttolerant gardens is to water deeply and infrequently. This means giving your plants a good soak once a week, rather than frequent shallow watering. Deep watering encourages the roots to grow deeper into the soil, making them more resilient to drought conditions. It also helps to reduce water evaporation from the surface of the soil. Another important tip is to water in the early morning or late evening. This is when temperatures are cooler, and water is less likely to evaporate quickly. By avoiding watering during the hottest part of the day, you can ensure that your plants are able to absorb the water more effectively.

Consider using a drip irrigation system or soaker hoses in your drought-tolerant garden. These methods deliver water directly to the roots of your plants, reducing water waste and promoting deeper root growth. Mulching around your plants can also help to retain moisture in the soil, reducing the need for frequent watering.

Lastly, be mindful of the specific needs of each plant in your drought-tolerant garden. Some may require more water than others, especially during the establishment phase. Monitor the soil moisture levels regularly and adjust your watering schedule as needed. By following these watering strategies, you can help your drought-tolerant garden thrive and continue to enjoy its beauty for years to come.



Creating a Drought-Tolerant Garden Design Creating a drought-tolerant garden design is essential for garden lovers who are looking to conserve water and reduce maintenance in their outdoor space. By selecting plants that are well-suited to dry conditions, you can create a beautiful and sustainable garden that thrives even during periods of limited rainfall.



When designing a drought-tolerant garden, it is important to choose plants that are adapted to arid climates and require minimal watering once established. Look for species that have deep root systems, succulent leaves, or other adaptations that help them retain moisture. Some popular choices for drought-tolerant gardens include lavender, yucca, sedum, and ornamental grasses.

In addition to selecting the right plants, it is also important to consider the layout and design of your garden. Grouping plants with similar water needs together can help you create more efficient watering zones and reduce the amount of water wasted on plants that don't need it. Incorporating mulch and other water-saving techniques can also help retain moisture in the soil and reduce the need for frequent watering.

When planning your drought-tolerant garden design, don't forget to consider the overall aesthetic you want to achieve. Droughttolerant plants come in a wide range of colors, textures, and sizes, so you can create a garden that is not only water-wise but also visually appealing. Mixing different types of plants can create a dynamic and interesting garden that attracts butterflies, pollinators, and other wildlife. By following these tips and selecting the right plants for your climate and growing conditions, you can create a beautiful and sustainable drought-tolerant garden that requires minimal maintenance and conserves water. With a little planning and creativity, you can enjoy a thriving garden that is both environmentally friendly and visually stunning.

04

Chapter 4: Butterfly-Attracting Perennial Combinations



Plants That Attract Butterflies

Butterflies are not only beautiful creatures to behold in the garden, but they also play a crucial role in pollinating plants. By incorporating plants that attract butterflies into your garden, you can create a vibrant and dynamic ecosystem that will bring joy to both you and these delicate insects. In this subchapter, we will explore some of the best plants to include in your garden to attract butterflies.

One of the most popular plants for attracting butterflies is the butterfly bush (Buddleja davidii). This shrub produces long spikes of fragrant flowers in shades of purple, pink, and white, which are irresistible to butterflies. Planting a butterfly bush in your garden will not only attract butterflies but also provide you with a stunning display of color throughout the summer months.

Another great plant for attracting butterflies is the purple coneflower (Echinacea purpurea). This perennial produces large, daisy-like flowers in shades of purple, pink, and white, which are a favorite of many butterfly species. Purple coneflowers are also drought-tolerant and low-maintenance, making them an excellent choice for busy gardeners.

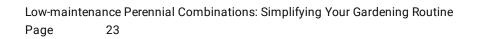
Milkweed (Asclepias) is a must-have plant for any garden aiming to attract butterflies. Milkweed is the primary food source for monarch butterfly caterpillars, making it essential for their survival. Planting milkweed in your garden will not only attract monarch butterflies but also provide them with a vital source of food.



Lantana (Lantana camara) is another butterfly-attracting plant that is well-loved for its colorful flowers and ability to thrive in hot, sunny conditions. Lantana flowers come in a variety of hues, including red, orange, yellow, and pink, which are sure to catch the eye of passing butterflies. Planting lantana in your garden will ensure a steady stream of fluttering visitors throughout the summer.

Incorporating plants that attract butterflies into your garden is not only beneficial for the butterflies themselves but also for the overall health and beauty of your garden. By providing these delicate insects with a source of food and habitat, you can create a thriving ecosystem that will bring joy and beauty to your outdoor space. So plant some butterfly-attracting perennials in your garden today and watch as these graceful creatures flit and flutter among the flowers.

Designing a Butterfly-Friendly Garden



Designing a butterfly-friendly garden is a rewarding and enjoyable way to attract these beautiful pollinators to your outdoor space. By incorporating the right combination of plants and flowers, you can create a habitat that will not only attract butterflies but also provide them with the food and shelter they need to thrive. In this subchapter, we will explore some key tips and strategies for designing a garden that is sure to be a haven for butterflies.

When designing a butterfly-friendly garden, it is important to choose plants that provide nectar for adult butterflies as well as host plants for caterpillars. Nectar-rich flowers such as butterfly bush, coneflower, and lantana are excellent choices for attracting adult butterflies, while host plants like milkweed, parsley, and fennel provide a place for butterflies to lay their eggs and for caterpillars to feed. By including a mix of both nectar and host plants in your garden, you can support the entire life cycle of butterflies. In addition to selecting the right plants, it is also important to provide a variety of heights and textures in your garden to attract a diverse range of butterfly species. Tall flowers like bee balm and Joe Pye weed provide perches for butterflies to rest and bask in the sun, while low-growing plants like sedum and creeping thyme offer shelter and protection. By creating a layered and diverse garden, you can attract a wider variety of butterflies and create a more dynamic and visually appealing space.

To further enhance the attractiveness of your butterfly garden, consider incorporating elements such as a shallow water source, rocks for basking, and a few strategically placed perches or feeding stations. Butterflies are attracted to bright colors, so planting a mix of red, orange, yellow, and purple flowers can help draw them to your garden. Additionally, avoiding the use of pesticides and herbicides will help protect butterflies and other beneficial insects from harm.

By following these tips and strategies for designing a butterfly-friendly garden, you can create a beautiful and welcoming space that will not only attract butterflies but also provide a sanctuary for these important pollinators. Whether you have a small balcony garden or a sprawling backyard, incorporating butterfly-friendly plants and design elements can help you create a space that is both visually stunning and ecologically beneficial. So roll up your sleeves, grab your gardening tools, and get ready to welcome a fluttering parade of butterflies to your garden!

Maintaining a Butterfly-Attracting Garden

Creating a butterfly-attracting garden is a rewarding experience for any garden lover. Not only will you be able to enjoy the beauty of these delicate creatures fluttering through your garden, but you will also be supporting the important role that butterflies play in pollination. To maintain a butterfly-attracting garden, there are a few key steps to keep in mind. First and foremost, it is essential to choose the right plants for your garden. Butterflies are attracted to bright, colorful flowers that are rich in nectar. Some popular options for butterfly-attracting plants include butterfly bush, coneflower, milkweed, and black-eyed Susan. By including a variety of these plants in your garden, you can create a welcoming environment for butterflies to visit.

In addition to selecting the right plants, it is important to provide a water source for butterflies. Butterflies are attracted to shallow pools of water where they can drink and cool off. You can easily create a butterfly-friendly water source by placing a shallow dish filled with water and a few stones in your garden. This will not only attract butterflies but also provide a beautiful focal point for your garden.

Another key aspect of maintaining a butterfly-attracting garden is to avoid the use of pesticides. Many pesticides are harmful to butterflies and can disrupt their life cycle. Instead, opt for natural pest control methods such as planting companion plants that repel pests or using organic insecticides. By avoiding harmful chemicals, you can create a safe and healthy environment for butterflies to thrive.

Finally, it is important to provide shelter for butterflies in your garden. Butterflies need places to rest and seek shelter from predators and harsh weather conditions. You can create butterfly shelters by placing rocks, logs, or even butterfly houses in your garden. These shelters will not only provide a safe haven for butterflies but also add a charming touch to your garden.

By following these tips for maintaining a butterfly-attracting garden, you can create a beautiful and welcoming environment for these graceful creatures to thrive. With the right plants, water source, pesticide-free environment, and shelter, you can enjoy the sight of butterflies fluttering through your garden for years to come.

05

Chapter 5: Deer-Resistant Perennial Combinations

Perennials That Deer Avoid

When it comes to creating a low-maintenance perennial garden, one of the biggest challenges can be dealing with deer. These creatures can wreak havoc on your carefully cultivated plants, leaving you frustrated and discouraged. However, there are certain perennials that deer tend to avoid, making them ideal choices for your garden.

One such perennial is the Lamb's Ear (Stachys byzantina). Known for its soft, fuzzy leaves and low-growing habit, this plant is not a favorite of deer due to its texture and scent. It thrives in full sun to part shade and is drought-tolerant, making it a great addition to any garden.

Another deer-resistant perennial is the Russian Sage (Perovskia atriplicifolia). This plant features silvery foliage and tall, spiky flowers that add a touch of elegance to any garden. Deer tend to steer clear of Russian Sage, making it a reliable choice for those looking to keep their garden safe from browsing wildlife.

For those looking to add a pop of color to their garden, the Purple Coneflower (Echinacea purpurea) is a great option. This perennial is not only deer-resistant but also attracts pollinators like bees and butterflies. Its vibrant purple flowers bloom in late summer and add a cheerful touch to any garden space.

If you have a shady area in your garden, consider planting Hostas. These leafy perennials come in a wide range of shapes and sizes, making them versatile additions to any garden design. While no plant is completely deer-proof, Hostas are generally not at the top of a deer's menu, making them a safe bet for shady areas. In conclusion, choosing deer-resistant perennials can help simplify your gardening routine and reduce the frustration of dealing with deer damage. By incorporating plants like Lamb's Ear, Russian Sage, Purple Coneflower, and Hostas into your garden, you can create a beautiful and low-maintenance space that will thrive for years to come. With a little planning and research, you can enjoy a garden that is both deer-resistant and visually stunning.

Fencing and Other Deer Deterrents

Fencing and Other Deer Deterrents are essential components of any garden, especially for those who love to cultivate perennial combinations. Deer can wreak havoc on your carefully curated plants, so it's important to take proactive measures to protect your garden. Fencing is one of the most effective ways to keep deer out of your garden. A sturdy fence that is at least 8 feet tall is recommended to deter these large animals from jumping over. Additionally, you can consider adding a double fence with a space in between to further discourage deer from entering your garden.

In addition to fencing, there are other deer deterrents that can help protect your perennial combinations. One popular option is using deer repellent sprays or granules. These products emit a scent that deer find unpleasant, deterring them from coming near your plants. It's important to reapply these repellents regularly, especially after rain, to ensure they remain effective. Another option is planting deer-resistant plants in your garden. While no plant is completely deerproof, there are certain varieties that deer tend to avoid due to their taste or smell. Researching and incorporating these plants into your perennial combinations can help reduce deer damage.

For those who are looking for a more natural approach to deer deterrence, consider planting thorny or prickly plants around the perimeter of your garden. Deer are less likely to navigate through these obstacles to reach your prized plants. Additionally, incorporating strong-smelling herbs like lavender, rosemary, or sage can help mask the scent of your garden and deter deer from approaching. Another natural option is installing motion-activated sprinklers or lights to startle deer and discourage them from entering your garden.

It's important to remember that deer behavior can vary depending on the region and time of year. In the spring and summer, when food is abundant, deer are more likely to venture into gardens in search of tasty treats. By implementing a combination of fencing, deer repellents, deer-resistant plants, and natural deterrents, you can create a garden that is less appealing to deer and more resilient to their browsing habits. With these strategies in place, you can enjoy your perennial combinations without worrying about deer damage.



Designing a Deer-Resistant Garden

Designing a deer-resistant garden can be a challenge for many garden lovers, especially those who live in areas where deer are prevalent. Deer can wreak havoc on a garden, eating plants and flowers that have taken time and effort to cultivate. However, with some careful planning and consideration, it is possible to create a beautiful garden that is resistant to deer damage. When designing a deer-resistant garden, it is important to choose plants that deer are less likely to eat. Plants with strong scents, prickly textures, or toxic properties are often unappealing to deer. Some examples of deer-resistant plants include lavender, Russian sage, yarrow, and peony. These plants not only add beauty to your garden but also help to deter deer from feasting on your hard work.



In addition to choosing deer-resistant plants, it is also important to consider the layout of your garden. Placing deer-resistant plants near the perimeter of your garden can help to create a barrier that deer are less likely to cross. You can also use fencing or other barriers to keep deer out of your garden entirely. Creating a physical barrier can be an effective way to protect your plants from deer damage.

Another important aspect of designing a deerresistant garden is to avoid planting deer favorites. Deer are known to love plants like hostas, daylilies, and tulips. By avoiding these plants or planting them in protected areas, you can help to reduce the likelihood of deer damage in your garden. Instead, focus on incorporating a variety of deer-resistant plants that will thrive in your garden.

Overall, designing a deer-resistant garden requires careful planning and consideration. By choosing deer-resistant plants, creating a strategic layout, and avoiding deer favorites, you can create a beautiful garden that is less likely to attract deer. With some effort and creativity, you can enjoy a garden that is both stunning and resistant to deer damage.

06

Chapter 6: Fragrant Perennial Combinations



Sweet-Smelling Perennials to Include

When planning your perennial garden, it's important to consider including sweetsmelling perennials to enhance the sensory experience of your outdoor space. Fragrant plants not only add a delightful aroma to your garden but also attract pollinators like bees and butterflies. In this subchapter, we will explore some of the best sweet-smelling perennials to include in your garden.

One popular choice for sweet-smelling perennials is lavender. This versatile herb not only adds a pleasant fragrance to your garden but also offers beautiful purple blooms that attract pollinators. Lavender is also known for its calming properties, making it a perfect addition to a relaxation garden or meditation space.

Another sweet-smelling perennial to consider is sweet alyssum. This low-growing plant produces clusters of tiny white or purple flowers that emit a sweet, honey-like scent. Sweet alyssum is perfect for filling in gaps in your garden beds or spilling over the edges of containers for a fragrant display. For a unique fragrance in your garden, consider adding scented geraniums. These plants come in a variety of scents, including rose, lemon, and mint. Scented geraniums are also known for their colorful foliage, making them a visually appealing addition to any garden.

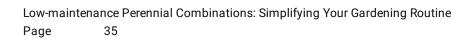
If you're looking for a sweet-smelling perennial that also attracts butterflies, consider planting butterfly bush. This shrub produces long, cone-shaped clusters of flowers that emit a sweet fragrance and attract butterflies and other pollinators. Butterfly bush is also drought-tolerant, making it a low-maintenance addition to your garden.



Overall, including sweet-smelling perennials in your garden not only adds a pleasant aroma but also attracts beneficial pollinators and adds visual interest. Whether you have a cottage garden, rock garden, or pollinator-friendly garden, there are plenty of options to choose from when selecting fragrant perennials for your outdoor space. So, don't forget to include some sweetsmelling plants in your perennial combinations to create a sensory-rich and inviting garden.

Creating a Sensory Garden Experience

Creating a sensory garden experience is a wonderful way to enhance your gardening routine and connect with nature on a deeper level. By incorporating a variety of plants that appeal to the senses, such as sight, smell, touch, and sound, you can create a multi-sensory oasis that will delight both you and your visitors.



When designing a sensory garden, consider using perennial combinations that are specifically chosen for their sensory appeal. For example, shade-loving perennial combinations can include plants with interesting textures and colors that thrive in low-light conditions. Droughttolerant perennial combinations are perfect for those who want a low-maintenance garden that still offers plenty of visual interest and fragrance.

Butterfly-attracting perennial combinations are a great choice for gardeners who want to create a welcoming habitat for these beautiful pollinators. By including plants that provide nectar and host plants for caterpillars, you can attract a wide variety of butterflies to your garden. Deer-resistant perennial combinations are essential for those who live in areas where deer are a common nuisance. By selecting plants that are unpalatable to deer, you can ensure that your garden remains beautiful and intact. Fragrant perennial combinations are perfect for those who want to enjoy the sweet scents of flowers and herbs in their garden. By planting a variety of fragrant plants, you can create a sensory experience that is truly delightful. Additionally, low-maintenance perennial combinations are ideal for busy gardeners who want to enjoy a beautiful garden without spending hours on upkeep.

Incorporating a variety of plants that appeal to the senses can turn your garden into a truly immersive experience. Whether you are drawn to the vibrant colors of cottage garden perennial combinations, the rugged beauty of rock garden perennial combinations, or the bustling activity of pollinator-friendly perennial combinations, there is a sensory garden experience for every garden lover to enjoy. By carefully selecting plants that cater to your specific preferences and needs, you can create a garden that not only looks beautiful but also engages all of your senses.

Caring for Fragrant Perennial Combinations

Caring for fragrant perennial combinations may seem like a daunting task, but with the right approach, it can be a rewarding experience for any garden lover. Fragrant perennials not only add beauty to your garden, but also delight your senses with their pleasant aromas. In order to ensure that your fragrant perennial combinations thrive, it is important to follow a few key care tips.

First and foremost, it is essential to choose the right location for your fragrant perennial combinations. Most fragrant perennials thrive in full sun, so be sure to plant them in a sunny spot in your garden. However, there are also some fragrant perennials that prefer shade, so be sure to research the specific needs of each plant before planting them together in a combination.

Once you have chosen the right location for your fragrant perennial combinations, it is important to provide them with the proper care and maintenance. This includes regular watering, especially during hot and dry periods, as well as mulching to help retain moisture in the soil. Additionally, be sure to deadhead spent flowers to promote new growth and maintain the beauty of your fragrant perennial combinations.

Fertilizing your fragrant perennial combinations is also important for their overall health and vigor. Be sure to use a balanced fertilizer that is specifically formulated for flowering plants, and follow the manufacturer's instructions for application. Over-fertilizing can be harmful to your plants, so be sure to apply fertilizer sparingly and only as needed.

In addition to proper care and maintenance, it is also important to monitor your fragrant perennial combinations for any signs of pests or diseases. Be on the lookout for common garden pests such as aphids, spider mites, and slugs, and take appropriate measures to control them if necessary. By following these care tips, you can ensure that your fragrant perennial combinations continue to thrive and delight your senses for years to come.

07

Chapter 7: Low-Maintenance Perennial Combinations

Low-maintenance Perennial Combinations: Simplifying Your Gardening Routine Page 39

Choosing Easy-to-Care-for Perennials

When it comes to choosing easy-to-care-for perennials for your garden, it's important to consider factors such as the amount of sunlight, water requirements, and soil conditions. By selecting low-maintenance plants, you can simplify your gardening routine and spend more time enjoying your outdoor space. In this subchapter, we will explore some popular perennial combinations that are known for their ease of care and ability to thrive with minimal intervention.

For those who are looking to create a low-maintenance garden, choosing shade-loving perennial combinations is a great option. Plants such as hostas, ferns, and astilbes are excellent choices for areas with limited sunlight. These plants are well-suited to shady conditions and require less water than sun-loving varieties, making them a practical choice for busy gardeners.

If you live in an area prone to drought, selecting drought-tolerant perennial combinations can help you conserve water and reduce the need for frequent watering. Succulents, lavender, and ornamental grasses are examples of plants that are adapted to dry conditions and can thrive with minimal moisture. By choosing drought-tolerant perennials, you can create a beautiful garden that is resilient in the face of water shortages.

For gardeners looking to attract butterflies to their outdoor space, planting butterflyattracting perennial combinations is a wonderful way to support these pollinators. Flowers such as coneflowers, bee balm, and butterfly bush are known for their ability to attract butterflies and other beneficial insects. By incorporating these plants into your garden, you can create a vibrant and colorful habitat that will delight both you and your winged visitors. For those who struggle with deer in their garden, selecting deer-resistant perennial combinations can help protect your plants from browsing. Deer-resistant plants such as daffodils, foxgloves, and Russian sage are less likely to be eaten by deer, making them a practical choice for deer-prone areas. By choosing deer-resistant perennials, you can enjoy a beautiful garden without the worry of deer damage.

In conclusion, choosing easy-to-care-for perennials is a great way to simplify your gardening routine and create a low-maintenance outdoor space. Whether you are looking for shadeloving plants, drought-tolerant varieties, butterfly-attracting flowers, deerresistant options, or fragrant blooms, there are plenty of choices available to suit your needs. By selecting the right perennial combinations for your garden, you can enjoy a beautiful and thriving outdoor space with minimal effort.

Designing a Low-Maintenance Garden Layout Designing a low-maintenance garden layout is essential for garden lovers who want to simplify their gardening routine and still enjoy beautiful, thriving plants year after year. By carefully planning your garden layout, you can create a space that requires minimal upkeep while still providing a stunning display of perennial combinations. Whether you are interested in shade-loving plants, drought-tolerant varieties, butterfly-attracting species, or any other niche within the world of gardening, there are ways to design a layout that fits your specific needs.

When designing a low-maintenance garden layout, it is important to consider the natural conditions of your garden space. If you have a shady area, opt for shade-loving perennial combinations that thrive in low light conditions. For areas that receive little water, choose droughttolerant species that can withstand long periods of dryness without wilting. By selecting plants that are well-suited to your garden's unique environment, you can reduce the amount of time and effort required to maintain them. One popular option for low-maintenance garden layouts is to create butterflyattracting perennial combinations. By selecting plants that provide nectar and host plants for butterflies, you can create a vibrant and dynamic garden space that is not only beautiful but also beneficial for local pollinators. Additionally, choosing deer-resistant plants can help prevent damage to your garden, reducing the need for constant monitoring and protection.

Fragrant perennial combinations are another great option for garden lovers who want to enjoy the sensory experience of their outdoor space. By selecting plants with pleasing scents, you can create a garden that is not only visually appealing but also delights the sense of smell. These fragrant plants can be incorporated into a lowmaintenance garden layout to add an extra layer of enjoyment to your outdoor space.



garden layout is a great way to simplify your gardening routine while still enjoying the beauty of perennial combinations. Whether you are interested in creating a shade-loving garden, a drought-tolerant landscape, or a butterfly-attracting oasis, there are ways to design a layout that suits your specific needs. By carefully selecting plants that are wellsuited to your garden's conditions and incorporating fragrant and deer-resistant species, you can create a low-maintenance garden that brings joy and beauty to your outdoor space year after year.

Tips for Minimal Effort Gardening

For garden lovers who want to enjoy a beautiful garden without spending hours on maintenance, minimal effort gardening is the way to go. By choosing the right perennial combinations, you can create a stunning garden that practically takes care of itself. In this subchapter, we will share some tips for creating a low-maintenance garden that will thrive with minimal effort.

When selecting perennial combinations for your garden, consider choosing plants that are well-suited to your climate and soil conditions. By choosing plants that are adapted to your local environment, you can reduce the need for watering, fertilizing, and pest control. Look for drought-tolerant plants for sunny areas, shade-loving plants for shady spots, and deer-resistant plants if deer are a common issue in your area.

One of the keys to successful minimal effort gardening is proper plant placement. Grouping plants with similar water and light requirements together will help reduce the need for maintenance. For example, plant drought-tolerant perennials in a sunny, welldrained area and shade-loving perennials in a shady, moist area. By creating microclimates in your garden, you can help your plants thrive with minimal intervention.





To attract beneficial insects and pollinators to your garden, consider planting butterflyattracting and pollinator-friendly perennial combinations. These plants not only add beauty to your garden but also help support the local ecosystem. Look for plants with nectar-rich flowers and provide a water source, such as a shallow dish filled with rocks, for butterflies and bees to drink from.

Fragrant perennial combinations can add another dimension to your garden, delighting your senses with their beautiful scents. Choose plants with fragrant flowers or foliage, such as lavender, roses, or jasmine, to create a sensory oasis in your garden. These plants not only smell wonderful but also attract beneficial insects that can help keep your garden healthy and thriving.

By following these tips for minimal effort gardening and choosing the right perennial combinations for your garden, you can create a beautiful and low-maintenance garden that will bring you joy for years to come. Whether you're looking to create a cottage garden, rock garden, or fall-blooming garden, there are perennial combinations to suit every taste and style. With a little planning and foresight, you can enjoy a stunning garden with minimal effort.

08

Chapter 8: Cottage Garden Perennial Combinations

Low-maintenance Perennial Combinations: Simplifying Your Gardening Routine Page 45

Quintessential Cottage Garden Plants

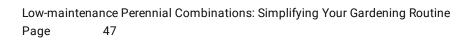
Cottage gardens are known for their charming and whimsical aesthetic, filled with an abundance of colorful flowers and lush greenery. If you're looking to create your own cottage garden, there are several quintessential plants that you'll want to include in your design. These plants are not only beautiful, but they are also well-suited for a low-maintenance garden, making them perfect for garden lovers who want a stunning garden without the hassle of constant upkeep.



Low-maintenance Perennial Combinations: Simplifying Your Gardening Routine Page 46 One of the most iconic cottage garden plants is the rose. Roses come in a variety of colors and sizes, making them a versatile choice for any garden. They are also relatively easy to care for, requiring only regular watering and occasional pruning. Climbing roses can add a vertical element to your garden, while shrub roses can fill in your flower beds with their beautiful blooms.

Another essential plant for a cottage garden is the peony. Peonies are known for their large, fragrant flowers that come in shades of pink, white, and red. These perennial plants are relatively lowmaintenance, requiring only occasional deadheading and dividing every few years. Peonies are also deer-resistant, making them a great choice for gardens that are prone to wildlife damage.

Lavender is another classic cottage garden plant that is beloved for its fragrant blooms and silvery foliage. This drought-tolerant plant thrives in sunny locations and requires minimal watering once established. Lavender is also a favorite of pollinators such as bees and butterflies, making it a great choice for gardeners looking to attract beneficial insects to their garden.



Delphiniums are tall, stately plants that add vertical interest to a cottage garden. These plants produce spikes of blue, purple, pink, or white flowers that bloom in early summer. Delphiniums prefer rich, welldraining soil and regular watering, but they are relatively low-maintenance otherwise. Their vibrant blooms are sure to make a statement in any cottage garden.

Lastly, foxgloves are a must-have plant for a cottage garden. These biennial plants produce tall spikes of tubular flowers in shades of pink, purple, white, and yellow. Foxgloves are deer-resistant and attract pollinators such as bees and hummingbirds. While they may require some maintenance, such as deadheading and staking, their stunning blooms make them well worth the effort in any cottage garden.

Capturing the Cottage Garden Aesthetic

One of the most beloved styles in gardening is the cottage garden aesthetic, known for its charming, informal look and abundance of colorful blooms. To achieve this timeless look in your own garden, consider incorporating a variety of low-maintenance perennial combinations that will thrive in a cottage garden setting. By choosing the right plants and arranging them in a thoughtful manner, you can create a beautiful and inviting space that captures the essence of a traditional cottage garden.

When selecting plants for a cottage garden, it's important to choose a mix of perennials that will provide continuous color and interest throughout the growing season. Consider including a variety of flowers in different shapes, sizes, and colors to create a harmonious and dynamic display. Popular cottage garden plants include peonies, roses, delphiniums, foxgloves, and lavender, all of which can be combined to create stunning perennial combinations that will bloom year after year with minimal maintenance.

In addition to selecting the right plants, arranging them in a pleasing manner is key to capturing the cottage garden aesthetic. Cottage gardens are known for their informal and slightly wild appearance, so don't be afraid to mix and match different plants in a seemingly haphazard way. To create a cohesive look, consider grouping plants of similar heights and colors together, while also incorporating taller plants in the back and shorter plants in the front to create depth and visual interest.

To further enhance the cottage garden aesthetic, consider incorporating elements such as rustic wooden fences, stone pathways, and vintage garden ornaments. These decorative touches can help tie the look of your garden together and create a charming and romantic atmosphere that is characteristic of a traditional cottage garden. By paying attention to the details and adding personal touches, you can truly bring the cottage garden aesthetic to life in your own outdoor space. In conclusion, capturing the cottage garden aesthetic is all about selecting the right plants, arranging them thoughtfully, and incorporating charming decorative elements. By choosing low-maintenance perennial combinations that thrive in a cottage garden setting, you can create a beautiful and inviting space that will bring joy and beauty to your garden for years to come. So roll up your sleeves, grab your gardening tools, and start creating your own slice of cottage garden paradise today.

Maintaining the Charm of Cottage Gardens

Cottage gardens are beloved for their whimsical and romantic charm, filled with an abundance of colorful flowers, lush greenery, and a relaxed, informal design. To maintain the charm of cottage gardens, it is important to follow a few key principles. First and foremost, embrace the wild and untamed nature of cottage gardens by allowing plants to grow freely and naturally. Avoid overly manicured and structured designs, and instead let your garden evolve and take on a life of its own.

When planning your cottage garden, consider incorporating a mix of perennial plants that will bloom at different times throughout the year. This will ensure that your garden remains vibrant and colorful from spring to fall. Choose a variety of plants with different heights, textures, and colors to create a dynamic and visually interesting landscape. Some popular cottage garden perennials include roses, lavender, delphiniums, and peonies.

To maintain the charm of your cottage garden, it is important to regularly prune and deadhead your plants to promote healthy growth and continuous blooming. Remove any spent flowers to encourage new blooms and prevent your garden from looking unkempt. Additionally, stay on top of weeding to keep your garden looking tidy and prevent invasive plants from taking over. Consider adding whimsical and charming elements to your cottage garden, such as rustic trellises, vintage planters, and quaint garden ornaments. These decorative touches will enhance the romantic and nostalgic feel of your garden and add a personal touch to the space. Incorporating seating areas, such as a cozy bench or a charming bistro set, will also invite you to relax and enjoy the beauty of your garden.

In conclusion, maintaining the charm of cottage gardens is all about embracing the natural beauty and relaxed atmosphere that these gardens embody. By following these tips and principles, you can create a stunning and enchanting cottage garden that will bring joy and beauty to your outdoor space for years to come. Whether you are a seasoned gardener or just starting out, cultivating a cottage garden is a rewarding and fulfilling experience that will bring you closer to nature and provide a peaceful retreat in your own backyard.

09

Chapter 9: Rock Garden Perennial Combinations

Low-maintenance Perennial Combinations: Simplifying Your Gardening Routine Page 52

Best Perennials for Rock Gardens

Rock gardens are a popular choice for many garden lovers who want to create a unique and visually appealing landscape. When selecting perennials for rock gardens, it is important to choose plants that can thrive in the rocky, well-drained soil typically found in these types of gardens. In this subchapter, we will explore some of the best perennials for rock gardens that will not only survive but thrive in these challenging conditions.

One of the top choices for rock gardens is the sedum plant. Sedums are hardy, drought-tolerant plants that come in a variety of shapes, sizes, and colors. They are known for their succulent leaves and their ability to thrive in poor soil conditions, making them a perfect choice for rock gardens. Some popular sedum varieties to consider for your rock garden include Sedum spurium, Sedum kamtschaticum, and Sedum acre. Another great option for rock gardens is the creeping thyme plant. Creeping thyme is a low-growing, aromatic herb that produces small pink or purple flowers in the summer. This plant is ideal for planting between rocks or in crevices where other plants may struggle to grow. Creeping thyme is also deer-resistant and attracts pollinators, making it a versatile and attractive choice for rock gardens.

For those looking to add a pop of color to their rock garden, the ice plant is an excellent choice. Ice plants are succulent ground covers that produce vibrant, daisylike flowers in shades of pink, purple, yellow, and white. These plants are drought-tolerant and can thrive in hot, dry conditions, making them a perfect addition to a rock garden. Ice plants are also low-maintenance and require little care once established.

If you are looking to attract butterflies to your rock garden, consider planting some butterfly weed (Asclepias tuberosa). This native perennial produces bright orange flowers that are a favorite of butterflies and other pollinators. Butterfly weed is also deer-resistant and drought-tolerant, making it a great choice for rock gardens in sunny locations. In conclusion, there are many great perennials to choose from when creating a rock garden. By selecting plants that are well-suited to the rocky, well-drained soil found in these gardens, you can create a beautiful and lowmaintenance landscape that will thrive for years to come. Whether you are looking for drought-tolerant plants, butterfly-attracting flowers, or deerresistant options, there is a perennial plant that will suit your needs and help you create a stunning rock garden.



Designing a Rock Garden Landscape

Designing a rock garden landscape can add a unique and visually appealing element to your outdoor space. Rock gardens are a great option for garden lovers who are looking to create a lowmaintenance perennial combination that will thrive in various conditions. Whether you have a small space or a large garden, rock gardens can be customized to fit your needs and preferences. When designing a rock garden landscape, it is important to consider the types of plants that will complement the rocks and stones in your garden. Shade-loving perennial combinations can thrive in the cool, sheltered areas of your rock garden, while drought-tolerant plants are perfect for sunny spots that receive little water. By choosing a variety of plants that are well-suited to your garden's conditions, you can create a beautiful and cohesive rock garden landscape. Butterfly-attracting perennial combinations are a popular choice for rock gardens, as these plants can help to attract pollinators and add a touch of color and movement to your outdoor space. Deer-resistant perennial combinations are also a great option for garden lovers who are dealing with pesky wildlife in their area. By selecting plants that deer tend to avoid, you can ensure that your rock garden landscape remains beautiful and undisturbed.



Fragrant perennial combinations can add an extra sensory experience to your rock garden landscape, as the scents of these plants can waft through the air and create a relaxing and inviting atmosphere. Additionally, lowmaintenance perennial combinations are ideal for garden lovers who want to spend less time tending to their garden and more time enjoying its beauty. By choosing plants that require minimal care and attention, you can create a rock garden landscape that looks great year-round with minimal effort.

Incorporating a variety of plants into your rock garden landscape can help to create a diverse and dynamic outdoor space that will attract pollinators, provide a habitat for wildlife, and add beauty and interest to your garden. Whether you are interested in creating a cottage garden style rock garden or a more modern and minimalist design, there are endless possibilities for designing a rock garden landscape that reflects your personal style and preferences. With some careful planning and consideration, you can create a stunning and low-maintenance rock garden that will be a focal point of your outdoor space for years to come.



Rock Garden Maintenance Tips

Rock gardens are a beautiful addition to any garden, but they require special maintenance to keep them looking their best. In this subchapter, we will discuss some key tips for maintaining a rock garden that thrives year-round. By following these simple guidelines, you can ensure that your rock garden remains a stunning focal point in your landscape.

One important aspect of maintaining a rock garden is to regularly check for weeds and unwanted plants. Weeds can quickly overtake a rock garden, so it is essential to pull them out as soon as they appear. Additionally, keep an eye out for any invasive plants that may try to take root in your rock garden. By staying on top of weed control, you can help your rock garden maintain its pristine appearance. Another essential maintenance tip for rock gardens is to monitor the moisture levels of the soil. Rock gardens tend to have fast-draining soil, which can lead to dry conditions for plants. To combat this, be sure to water your rock garden regularly, especially during hot and dry periods. Adding a layer of mulch can also help retain moisture in the soil and reduce the need for frequent watering.

In addition to weed control and watering, it is important to regularly trim and prune your rock garden plants. Overgrown plants can quickly become unruly and detract from the overall beauty of the garden. By trimming back excess growth and shaping plants as needed, you can maintain a tidy and well-manicured rock garden.

Lastly, consider adding a top dressing of gravel or small stones to your rock garden. This not only enhances the aesthetic appeal of the garden but also helps to suppress weeds and retain moisture in the soil. A top dressing can also help protect plant roots from extreme temperatures and fluctuations in weather. By following these maintenance tips, you can ensure that your rock garden remains a vibrant and eye-catching feature in your landscape for years to come.

10

Chapter 10: Pollinator-Friendly Perennial Combinations

Low-maintenance Perennial Combinations: Simplifying Your Gardening Routine Page 58

Plants That Attract Bees, Butterflies, and Hummingbirds

When planning your garden, it's important to consider not only the aesthetic appeal of your plants but also their ability to attract beneficial pollinators such as bees, butterflies, and hummingbirds. By incorporating plants that specifically attract these pollinators, you can create a vibrant and thriving ecosystem in your garden.

Bees are essential pollinators for many plants, helping to ensure a bountiful harvest of fruits and vegetables. To attract bees to your garden, consider planting bee-friendly perennials such as lavender, bee balm, and coneflowers. These plants provide a source of nectar and pollen for bees, encouraging them to visit your garden regularly.



Low-maintenance Perennial Combinations: Simplifying Your Gardening Routine Page 59 Butterflies are not only beautiful to watch as they flit from flower to flower, but they also play a crucial role in pollinating plants. To attract butterflies to your garden, plant nectar-rich perennials such as butterfly bush, milkweed, and blackeyed Susans. These plants provide a food source for butterflies, enticing them to linger in your garden.

Hummingbirds are another important pollinator that can bring a sense of wonder and delight to your garden. To attract hummingbirds, plant nectar-rich perennials such as trumpet vine, salvia, and columbine. These plants provide a high-energy food source for hummingbirds, drawing them to your garden with their vibrant blooms.



By incorporating a variety of plants that attract bees, butterflies, and hummingbirds into your garden, you can create a diverse and thriving ecosystem that benefits both your plants and the pollinators that visit them. Not only will you enjoy the beauty of these creatures in your garden, but you'll also be doing your part to support biodiversity and ensure the health of our planet for future generations. So, next time you're planning your garden, be sure to include plants that attract bees, butterflies, and hummingbirds for a truly magical and vibrant outdoor space.

Creating a Pollinator Paradise

Creating a pollinator paradise in your garden is not only beneficial for the environment, but it also adds beauty and vibrancy to your outdoor space. By choosing the right combination of perennial plants, you can attract bees, butterflies, and other important pollinators to your garden. These pollinators play a crucial role in the ecosystem by helping plants reproduce, and by creating a welcoming environment for them, you can help support their populations.

When selecting plants for a pollinator-friendly garden, it's important to choose a variety of flowers that bloom at different times throughout the growing season. This ensures that there is a constant source of nectar and pollen available for pollinators. Some great options for pollinator-friendly perennial combinations include bee balm, coneflowers, salvia, and butterfly bush. These plants not only provide food for pollinators but also add color and interest to your garden.

In addition to choosing the right plants, it's also important to provide a habitat for pollinators to thrive. This can include adding a shallow water source for butterflies and bees to drink from, creating sheltered areas for nesting, and avoiding the use of pesticides that can harm pollinators. By creating a welcoming environment for pollinators, you can help support their populations and ensure that they continue to play their vital role in the ecosystem.

One of the key benefits of creating a pollinator paradise in your garden is the increased biodiversity it brings. By attracting a wide variety of pollinators, you can help ensure that your garden remains healthy and resilient. Pollinators are essential for the reproduction of many plants, including fruits and vegetables, so by supporting their populations, you are also supporting the health of your garden.

In conclusion, creating a pollinator paradise in your garden is a rewarding and important way to support the environment and add beauty to your outdoor space. By choosing the right combination of perennial plants, providing a habitat for pollinators to thrive, and avoiding harmful practices, you can create a welcoming environment for bees, butterflies, and other important pollinators. Not only will your garden benefit from increased biodiversity, but you will also be contributing to the health of the ecosystem as a whole.

Supporting Local Pollinators

Supporting local pollinators is an essential part of maintaining a healthy ecosystem in your garden. By providing a variety of plants that attract bees, butterflies, and other pollinators, you can help ensure the continued success of your garden and the surrounding environment. Pollinators play a crucial role in the reproduction of plants, including many of the perennials in your garden, so it is important to create a welcoming environment for them.

One way to support local pollinators is to choose plants that are native to your region. Native plants have evolved alongside local pollinators and are well-suited to their needs. By including a variety of native plants in your garden, you can provide a diverse and abundant food source for bees, butterflies, and other pollinators. Some popular native plants that attract pollinators include bee balm, coneflower, and milkweed.

In addition to choosing native plants, you can also create a pollinator-friendly garden by providing a variety of flowering plants that bloom at different times throughout the year. This ensures that pollinators have access to food sources throughout the growing season. Consider planting a mix of early, mid, and late blooming perennials to keep pollinators coming back to your garden year after year.

Another way to support local pollinators is to avoid the use of pesticides in your garden. Many pesticides are harmful to pollinators and can have devastating effects on their populations. Instead, opt for natural pest control methods such as hand-picking pests or using beneficial insects like ladybugs to keep pest populations in check. By creating a pesticide-free environment, you can help protect the pollinators that visit your garden.

By taking steps to support local pollinators in your garden, you can create a vibrant and thriving ecosystem that benefits both your plants and the environment as a whole. Whether you are interested in attracting bees, butterflies, or other pollinators, there are many ways to create a pollinator-friendly garden that will be enjoyed by both you and your local wildlife. Consider incorporating native plants, providing a variety of blooming plants, and avoiding pesticides to create a welcoming environment for pollinators in your garden.

11

Chapter 11: Fall-Blooming Perennial Combinations

Low-maintenance Perennial Combinations: Simplifying Your Gardening Routine Page 65

Late-Season Blooms for Autumn Interest

Late-season blooms can add a burst of color and interest to your garden as summer fades into autumn. These blooms are not only visually stunning but also attract pollinators and provide sustenance for wildlife as they prepare for the colder months ahead. By incorporating late-season blooming perennials into your garden, you can extend the beauty and vibrancy of your outdoor space well into the fall. One of the key benefits of late-season blooms is that they provide a muchneeded food source for pollinators such as bees, butterflies, and hummingbirds. As the days grow shorter and temperatures drop, these creatures rely on the nectar and pollen from late-blooming flowers to sustain them before winter sets in. By planting a variety of late-season blooming perennials, you can help support these important pollinators and contribute to the overall health of your garden ecosystem.

Some popular late-season blooming perennials to consider for your garden include asters, sedums, chrysanthemums, and goldenrods. These plants not only offer beautiful flowers in shades of purple, pink, yellow, and white, but they also thrive in the cooler temperatures of autumn. Additionally, many late-season bloomers are drought-tolerant and low-maintenance, making them ideal choices for busy gardeners looking to simplify their gardening routine. In addition to providing food for pollinators, late-season blooms can also add a pop of color and interest to your garden when many other plants are starting to fade. By strategically planting late-blooming perennials in key areas of your garden, you can create a dynamic and ever-changing landscape that continues to evolve throughout the season. Whether you prefer a cottage garden style or a more structured rock garden design, there are late-season blooming perennials to suit every taste and aesthetic.

In conclusion, late-season blooms offer a myriad of benefits for garden lovers looking to extend the beauty and functionality of their outdoor spaces well into the autumn months. By incorporating a variety of late-blooming perennials into your garden design, you can attract pollinators, provide sustenance for wildlife, and enjoy a colorful and vibrant landscape throughout the fall. Whether you are interested in creating a pollinatorfriendly garden, a fragrant oasis, or a low-maintenance retreat, late-season blooming perennials are sure to add interest and charm to your outdoor space.



Designing a Fall-Blooming Garden

Fall is a beautiful time of year, with its crisp air and vibrant foliage. It is also a great time to add color and interest to your garden with fall-blooming perennials. By carefully selecting plants that bloom in the autumn months, you can create a garden that continues to delight and inspire long after the summer blooms have faded. When designing a fall-blooming garden, it is important to consider a few key factors. First, think about the amount of sunlight your garden receives. Some fall-blooming perennials, such as asters and sedums, prefer full sun, while others, like Japanese anemones and toad lilies, thrive in partial shade. By taking into account the light conditions in your garden, you can choose plants that will thrive and bloom abundantly.



Another important consideration when designing a fall-blooming garden is the soil quality. Most fall-blooming perennials prefer well-draining soil that is rich in organic matter. Amending your soil with compost or other organic materials can help create the ideal growing conditions for your plants. Additionally, be sure to water your fallblooming perennials regularly, especially during dry spells, to ensure they stay healthy and vibrant.

When selecting plants for your fall-blooming garden, consider choosing a mix of colors, textures, and heights to create visual interest. For example, combining the tall spikes of asters with the delicate flowers of Japanese anemones can create a dynamic and visually appealing garden. Additionally, consider incorporating plants with different bloom times to ensure a continuous display of color throughout the fall months.

By carefully considering factors such as sunlight, soil quality, and plant selection, you can create a stunning fall-blooming garden that will bring joy and beauty to your outdoor space. With a little planning and effort, you can enjoy a garden that continues to thrive and bloom well into the autumn months, providing a welcome burst of color and life as the days grow shorter and cooler.



Extending the Garden Season into Fall

As garden lovers, we often lament the end of summer when our vibrant flowers begin to fade and our lush greenery starts to wither. However, with a little planning and creativity, we can extend the beauty of our gardens well into the fall season. By incorporating fall-blooming perennial combinations into our landscape design, we can enjoy colorful blooms and foliage well past the summer months.

One key to extending the garden season into fall is to choose plants that are known for their late-season blooming habits. Look for perennials such as asters, mums, sedum, and goldenrod, which are known for their beautiful fall blooms. By strategically placing these plants throughout your garden beds, you can create a stunning display of color that will last well into the autumn months.

Another important factor to consider when extending the garden season into fall is to select plants that are hardy and able to withstand cooler temperatures. Look for perennials that are well-suited to your climate and can handle the changing weather conditions that come with the fall season. By choosing plants that are known for their resilience, you can ensure that your garden will continue to thrive well into the cooler months.

In addition to selecting the right plants, it is also important to consider the overall design of your garden when extending the season into fall. Think about incorporating elements such as ornamental grasses, evergreen shrubs, and fall-blooming bulbs to add texture and interest to your garden beds. By mixing different types of plants and textures, you can create a dynamic and visually appealing garden that will continue to impress throughout the fall season.

By incorporating fall-blooming perennial combinations into your garden design, you can enjoy the beauty of your outdoor space well into the autumn months. With careful planning and selection of plants that are well-suited to cooler temperatures, you can create a garden that is not only beautiful but also low-maintenance and easy to care for. So don't let the end of summer get you down – embrace the fall season and continue to enjoy the beauty of your garden well into the cooler months.

12

Chapter 12: Conclusion and Final Thoughts

Low-maintenance Perennial Combinations: Simplifying Your Gardening Routine Page 71

Recap of Key Points

In this subchapter, we will recap some of the key points covered in our book "Lowmaintenance Perennial Combinations: Simplifying Your Gardening Routine" for all you garden lovers out there. Whether you are interested in shade-loving perennial combinations, drought-tolerant perennial combinations, butterfly-attracting perennial combinations, deer-resistant perennial combinations, fragrant perennial combinations, low-maintenance perennial combinations, cottage garden perennial combinations, rock garden perennial combinations, pollinator-friendly perennial combinations, or fallblooming perennial combinations, we have you covered with practical tips and inspiration.



One of the main takeaways from our book is the importance of choosing the right plants for your specific garden conditions. Whether you have a shady corner that needs brightening up or a dry spot that requires drought-tolerant plants, selecting the appropriate perennial combinations will ensure your garden thrives with minimal effort on your part. By understanding your garden's unique microclimate and soil conditions, you can create a beautiful and low-maintenance garden that will bring you joy for years to come.

Another key point to remember is the importance of attracting beneficial wildlife to your garden. Whether you want to encourage butterflies, bees, or other pollinators, selecting the right plants that provide food and shelter for these creatures is essential. By creating a biodiverse garden filled with a variety of flowering plants, you can create a vibrant ecosystem that will help support local wildlife populations and enhance the beauty of your garden.

For those of you who struggle with deer browsing on your plants, choosing deerresistant perennial combinations is crucial. By selecting plants that are unpalatable to deer, you can protect your garden from these hungry visitors and ensure that your hard work is not in vain. Additionally, fragrant perennial combinations can add an extra sensory dimension to your garden, delighting both you and any visitors with their sweet scents.

In conclusion, creating a beautiful and lowmaintenance garden is possible with the right knowledge and plant selection. By choosing perennial combinations that suit your garden's conditions and provide benefits to wildlife, you can simplify your gardening routine and enjoy a thriving garden year-round. Whether you prefer cottage garden charm, rock garden drama, or fall-blooming beauty, there are endless possibilities for creating a unique and sustainable garden that brings you joy and relaxation.

Inspiration for Your Next Garden Project

Looking for inspiration for your next garden project? Look no further! In this subchapter, we will explore a variety of perennial combinations that cater to different niches and preferences, from shade-loving to drought-tolerant, and everything in between. Whether you are a fan of cottage gardens or rock gardens, there is something for everyone to enjoy and incorporate into their own outdoor space.

For those who love the beauty of shade-loving plants, consider creating a tranquil oasis with a combination of hostas, ferns, and astilbes. These plants thrive in low-light conditions and will add a lush, green element to any shady area of your garden. Pair them with some colorful impatiens or begonias for a pop of color that will brighten up the space.

If you live in an area with dry, arid conditions, drought-tolerant perennial combinations are the way to go. Succulents, lavender, and ornamental grasses are great options that require minimal watering and maintenance. These plants not only survive in hot, dry climates but also add texture and interest to your garden with their unique shapes and colors.

For those who want to attract butterflies and other pollinators to their garden, consider planting a combination of milkweed, coneflowers, and butterfly bush. These plants not only provide food and shelter for butterflies but also add a burst of color and fragrance to your outdoor space. You will be amazed at the variety of butterflies and other pollinators that will flock to your garden. Deer can be a nuisance in many gardens, but there are perennial combinations that are resistant to these pesky creatures. Plants like Russian sage, yarrow, and salvia are not only deer-resistant but also add beauty and interest to your garden with their unique shapes and colors. Say goodbye to deer damage and hello to a beautiful, thriving garden.

No matter what niche or preference you have, there is a low-maintenance perennial combination that is perfect for you. From fragrant blooms to fall-blooming varieties, there is a perennial combination that will suit your gardening routine and style. With a little planning and creativity, you can create a stunning garden that will bring joy and beauty to your outdoor space year after year.

Resources for Further Learning

In this subchapter, we will explore a variety of resources for further learning about perennial combinations, specifically tailored to meet the needs and interests of garden lovers. Whether you are interested in shade-loving perennial combinations, drought-tolerant options, butterfly-attracting varieties, deer-resistant plants, fragrant blooms, low-maintenance options, cottage garden designs, rock garden creations, pollinator-friendly selections, or fall-blooming favorites, there are plenty of resources available to help you expand your knowledge and enhance your gardening experience.

For those interested in shade-loving perennial combinations, there are numerous books and online resources that offer guidance on selecting the right plants for areas with limited sunlight. Books such as "The Shade Garden: Shade-Loving Plants for Year-Round Interest" and "The New Shade Garden: Creating a Lush Oasis in the Age of Climate Change" provide valuable information on creating beautiful shade gardens that thrive in low-light conditions. If you are looking to create a drought-tolerant perennial combination, resources such as "Planting Design for Dry Gardens: Beautiful, Resilient Groundcovers for Terraces, Paved Areas, Gravel and Other Alternatives to the Lawn" and "The Dry Garden: A Practical Guide to Low-Water, Low-Maintenance Gardening" can offer inspiration and practical tips for designing a water-wise garden that thrives in arid environments.

For gardeners interested in attracting butterflies to their outdoor spaces, resources such as "Bringing Nature Home: How You Can Sustain Wildlife with Native Plants" and "Attracting Butterflies to Your Garden" provide valuable insights on selecting the right plants to create a butterfly-friendly habitat.

If you are facing challenges with deer in your garden, resources such as "Deer-Resistant Landscaping: Proven Advice and Strategies for Outwitting Deer and 20 Other Pesky Mammals" and "The Deer-Resistant Landscaping Bible: The A-to-Z Guide to Problem-Solving Garden Design" offer practical solutions for keeping deer at bay while still enjoying a beautiful garden.

No matter what type of perennial combinations you are interested in, there are resources available to help you learn more and expand your gardening repertoire. By exploring these resources and incorporating new ideas into your garden, you can create a beautiful and thriving outdoor space that brings you joy and satisfaction year after year.

Perennial Combinations: A Gardener's Delight!

Are you tired of gardening being a full-time job? Looking for a way to keep your garden stunning without breaking a sweat? Perennial combinations are here to save the day! These plant duos (or trios) are the perfect partners-in-crime for lazy gardeners and plant enthusiasts alike. Let's face it, who wouldn't want a garden that looks fantastic all year round without the constant nagging of weekly weeding and watering?

Shade-Loving Perennial Combinations: Got a yard that gets less sunlight than a vampire's lair? No worries! Our shade-loving perennials will turn those gloomy corners into lush, green sanctuaries. Imagine hostas, ferns, and astilbes mingling together, whispering secrets in the shade, and making your garden the envy of every nocturnal creature.

Drought-Tolerant Perennial Combinations: If your garden feels more like a desert, these drought-tolerant combos will make you a proud owner of an oasis. With hardy succulents, lavender that smells like a spa, and ornamental grasses that dance in the breeze, you'll hardly have to lift a finger (or a watering can). Perfect for those who prefer sipping lemonade over sweating in the sun.

Butterfly-Attracting Perennial Combinations: Want to make your garden a butterfly paradise? These perennial combos are like the all-you-can-eat buffet for our fluttery friends. With coneflowers, milkweed, and butterfly bush on the menu, you'll have butterflies lining up to dine in your garden. Plus, you get the added bonus of feeling like a Disney princess with butterflies swirling around you.

Perennial combinations are not just about making your garden look good—they're about making your life easier. So grab your gardening gloves (or not), choose your favorite combos, and get ready to enjoy a garden that's as low-maintenance as it is beautiful. Your future self will thank you, and so will the butterflies. Happy Gardening!

Garden & Leisure